

EN 50128 REQUIREMENTS FUNCTION BLOCK DIAGRAM (FBD) PROGRAMMING

Safety Manager Janne Peltonen, MIPRO Oy

Sound expertise in customised automation



TOPICS

- ✓ MIPRO Oy Finnish system integrator
- Advantages of previously certified and proven COTS Safety PLC platforms
- ✓ EN 50128 requirements for LVL application programming
- ✓ Safety management
- Development and testing aspects

Sound expertise in customised automation

IPRO



MIPRO in a nutshell

□ Independent SYSTEM INTEGRATOR since 1980

- automation and information systems
- staff of 55 professionals
- Main office in Mikkeli, Finland
- Branch offices in Oulu and Helsinki

Main business area SAFETY-RELATED SYSTEMS

- Railway signalling systems and level crossings
- ESD systems and machinery safety systems for industries
- Central Train Control (CTC) systems for railways

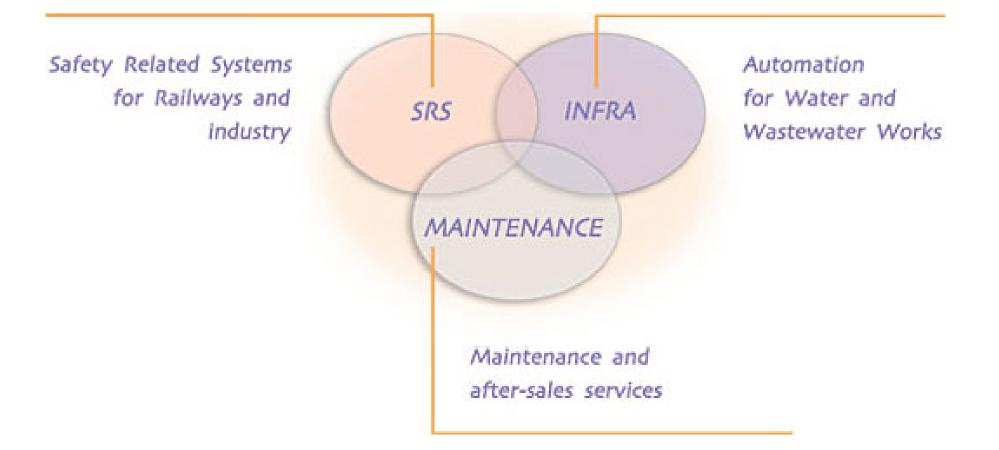
Main business area INFRA

• Waterworks, wastewater treatment, boiler plants etc.





MIPRO specialized



Sound expertise in customised automation

Long Term Partnership History

Infrastructure Customers

Continuous services and revamps

Industry

Chemical Plants and Boiler Plants

Metal Manufacturing

➢ Mining

Finnish Railways

Over 10 years of continuous development and co-operation

Frame Contract to supply Safety Related Control Systems for Traffic Control

Maintenance Support Contract

MIPRO Safety Related Systems

- □ Expertise in programmable safety systems
 - safety-critical system deliveries since 1987
 - 30+ professionals in safety-related projects
 - 6 TÜV-certified safety engineers
 - software development
 - main representative of HIMA in Finland
 - consulting services
- Adoption of international safety standards
 - ISO 9001 quality management system
 - IEC 61508 product certification
 - IEC 61511 process industries
 - IEC 62061 safety of machinery
 - EN 50126, EN 50128, EN 50129 railways







Development for railways since 1990

- First Level Crossing Control commissioned 1995, still going strong
 Installed base of 50+ mainline Level Crossing Controls and some others
- Interlocking development started 1997
 - Commercial, well known Safety PLC with excellent tools makes a trusted platform
 - Field proven SCADA has all the necessary basic functions and the continuity
- First Interlocking commissioned 1998

MiSO TCS Safety Case presented to RHK (EN 50129), 2001

- ➢Quality System
- International Standards

1 / 2



After international competitive bidding 2002, MIPRO was appointed to build most of the "ATP 3rd phase, 2002-2006" Interlocking systems

- 2400+ rail kilometers covered already
- 130 + systems commissioned

Mipro was appointed to build the Oulu CTC, 2003
 30 000 + active Database objects, 50+ Interlocking Systems

 International subcontracting for ANSALDO, 2003
 Jyväskylä-Pieksämäki line, MiSO Remote/CTC, System Installation and Wayside contracting

5 year contract for Ilmala Interlocking, 2007
 Main service depot in Finland (60ha area, 55km of tracks, 260+ points)



MiSO Systems 1998 - 2006

Oulu CTC (extended functions) 2003-2005

- Oulu, MiSO Remote, 2003
- Oulu -Tornio, MiSO Remote, 2004
- Oulu Kontiomäki, MiSO Remote, 2004
- Oulu Ylivieska, MiSO Remote, 2003
- Tornio Kolari, MiSO TCS, 2003
- Laurila Kemijärvi, MiSO TCS, 2004
- lisalmi -Ylivieska, MiSO TCS, 2004
- Iisalmi Kontiomäki Vartius, MiSO TCS, commissioning 2006
- TrainNumber, DispatchAutomation, MiSO Graphics, 2005

Pieksämäki CTC (basic functions), 2003

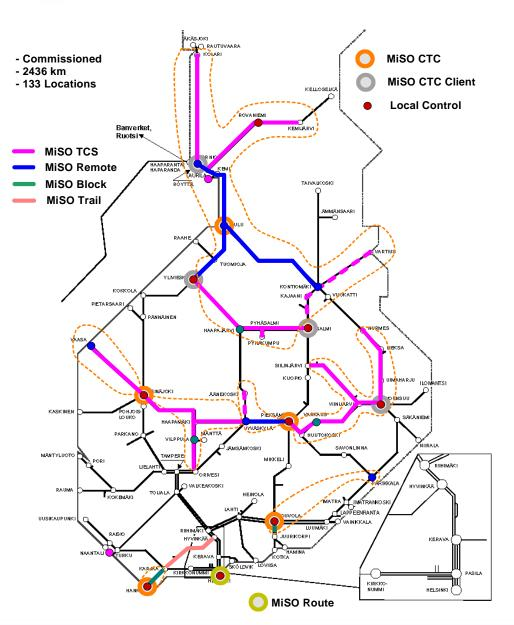
- Pieksämäki Joensuu; Siilinjärvi Viinijärvi, MiSO TCS, 2003
- Joensuu Nurmes, MiSO TCS, 2005
- Parikkala (- Savonlinna), MiSO TCS, 2005, 2006
- Jyväskylä Pieksämäki, MiSO Remote, commissioning 2005
- Jyväskylä Äänekoski, MiSO TCS, commissioning 2005
- Jyväskylä, MiSO Remote, commissioning 2005

Seinäjoki CTC (basic functions), 1998, 2004

- Orivesi Haapamäki Jyväskylä, MiSO TCS, 2003
- Haapamäki Seinäjoki, 1998, 1999
- Seinäjoki Vaasa, TCS, 2001

Other systems

- Karjaa Hanko, MiSO Block, 2000
- Tornio Kolari, MiSO Trail 1997, decommissioned
- Hyvinkää Karjaa, MiSO Trail, 1998
- Helsinki Interlocking, MiSO Route, 2001
- Helsinki Interlocking, Monitoring, 2003
- Lappeenranta Parikkala, MiSO Line , 2001, decommissioned
- Kouvola Inkeroinen, MiSO Block, 2005
- Level Crossing Control Systems, 1995-





EN 50128 requirements for software

- Requirements for quality and safety management
- Requirements for software functionality
- Requirements for software safety integrity
 - Software has only systematic failures
- Requirements for software verification and validation
 - Everything needs to be checked, tested, assessed and approved
- Requirements for software configuration management
- Requirements apply to several software lifecycles
 - Hardware level embedded software development
 - Application level software development





Safety Integrity Levels (IEC 61508)

Safety integrity level	Low Demand Mode of Operation (Average probability of failure to perform its design function on demand)	High Demand or Continuous Mode of Operation (Probability of a hazardous failure per hour)
4	$\ge 10^{-5}$ to < 10^{-4}	$\geq 10^{-9}$ to < 10 ⁻⁸
3	$\geq 10^{-4}$ to < 10^{-3}	$\geq 10^{-8}$ to < 10^{-7}
2	$\geq 10^{-3}$ to < 10^{-2}	$\geq 10^{-7}$ to < 10^{-6}
1	$\geq 10^{-2}$ to < 10^{-1}	$\geq 10^{-6}$ to < 10^{-5}

Clear definition – Unclear demonstration

How to calculate probability of failure for SOFTWARE?



EN 50128 requirements - demonstration

• System Safety Plan

- Hazard Log
- Software Quality Assurance Plan
 - Records of quality and safety management activities
 - Competency, responsibilities and independence of personnel





EN 50128 requirements - demonstration

- Software Functional Safety Requirements
 Specification
- Software Interface Requirements Specification
- Software Architecture Specification
- Software Safety Integrity Requirements
 Specification
 - Adequate methods according to EN 50128
 - Software safety integrity may differ from hardware safety integrity





EN 50128 requirements - demonstration

- Software Verification and Validation plan
 - Audit, review and inspection records
 - Test and analysis records
- Software Configuration Management plan
 - Identifiable and traceable record of approved software
 - Identifiable and traceable record of compatible hardware platform
- Safety Case for Independent safety assessment
 - Safety Assessor from Independent organisation
 - Assessor is not responsible for any testing activities and requires clear and auditable documentation





SIGNALLING SYSTEM LOGIC PART

- Safety certified (TÜV) COTS Safety PLC
- Extensive field experience
 - Installations and agents all over the world
 - Chemical industry
 - Manufacturing industry
 - Mining industry
 - Energy industry
- Certified and tested Generic Product platform for signalling system





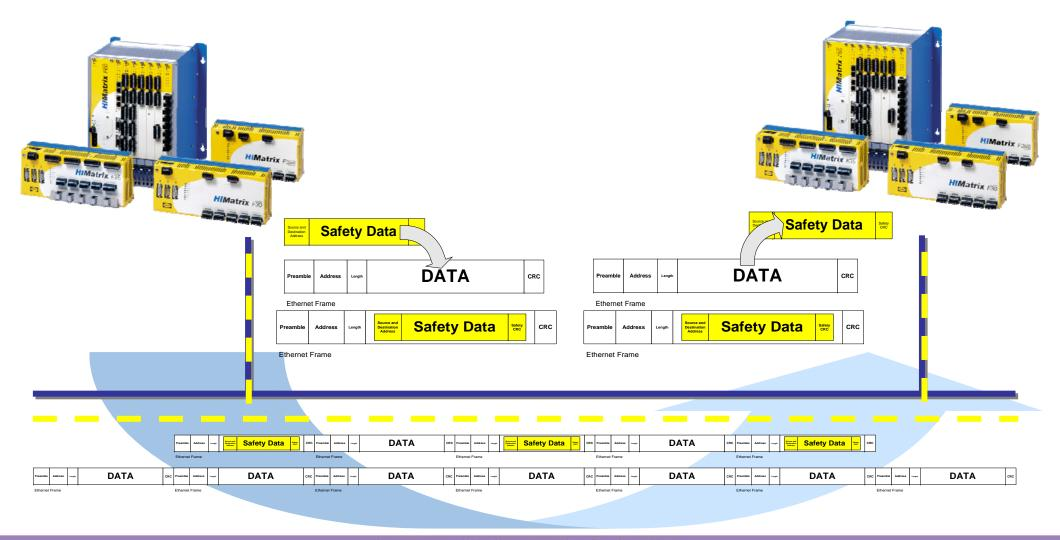
LOGIC PART EMBEDDED SOFTWARE

- Safety certified (TÜV) embedded software
 - Code generator
 - Central module OS
 - Data communication OS
 - Ethernet-based safety-critical communication protocol
- Safety bus communication protocol
 - A must for railway applications
 - Safety guaranteed with EN 50159 approach
- Application software code generation from FBD
 - Only application part of software needs verification





SafeEthernet concept



Sound expertise in customised automation



SafeEthernet – Error detection methods

	Methods					
	sequential number	timestamp	notice of receipt	identific. of sender	data backup	redundancy with cross-
Error				and receiver		comparrison
Iteration	X	X				X
Loss	X		X			X
Insertion	X		X	X		X
Wrong Order	X	X				X
Message corruption			X		X	
Delay		X				
Connecting Safe and Non-Safe			X	X		

Sound expertise in customised automation

ΠIPRO



PROVEN-IN-USE SUPPORT TOOLS

- IEC 61131-3 compliant FBD programming
 - Programming environment minimizes verification tasks
 - Programming environment minimizes human errors
 - Visual verification is possible
- Centralized maintenance supervision
 - Access to all diagnostics information
 - Program state monitoring online
 - Remote maintenance support





Programming environment

BELOP II Project Management Project Object Edit Window Te	."F:\Projects\Demo_US"+User_fib\valvebb_sc cls_ <u>H</u> elp		-@×
	b_sc (unchanged)		
Demo_US Demo_US Downent A NewCorl Hill prg ERR Hill prg ERR Hill prg ERR Hill prg Point NewConl NewConl Print StandardLas Use_Ub Hill The Ttop Int		Valvebb_sc] UINTunit_no BOOLstati_button0 BOOLbutton_open BOOLbutton_close BOOLbutton_close BOOLbutton_close	valve booL
[b] [bbit]unit [cos3 [cos3 [cos3 [cos4 [c		VAR_INPUT Declaration (direct input) Name: Immutodel/018 Declaration: [UINT Inhiol value:	Declaration (dialog driven) Derivation types Direct Sugrange Agray Eprimeration
The second	A VAR INPUT VAR OUTPUT VAR EXTE Declaration Initial value Long BOOL failure port BOOL failure port BOOL failure	Position Position Position Position File File File File File File File File	Techn, unit/scaling Techn, unit min, value: min, value
	BOOL	Add Ugdate Delete Un	do Close Heb

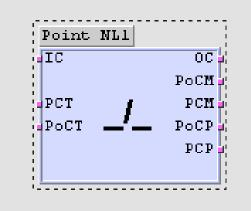
- Drag & drop
- Automatic consistency checks
- Checking tools
- Import/export functions

Sound expertise in customised automation

IIPRO




Application software module



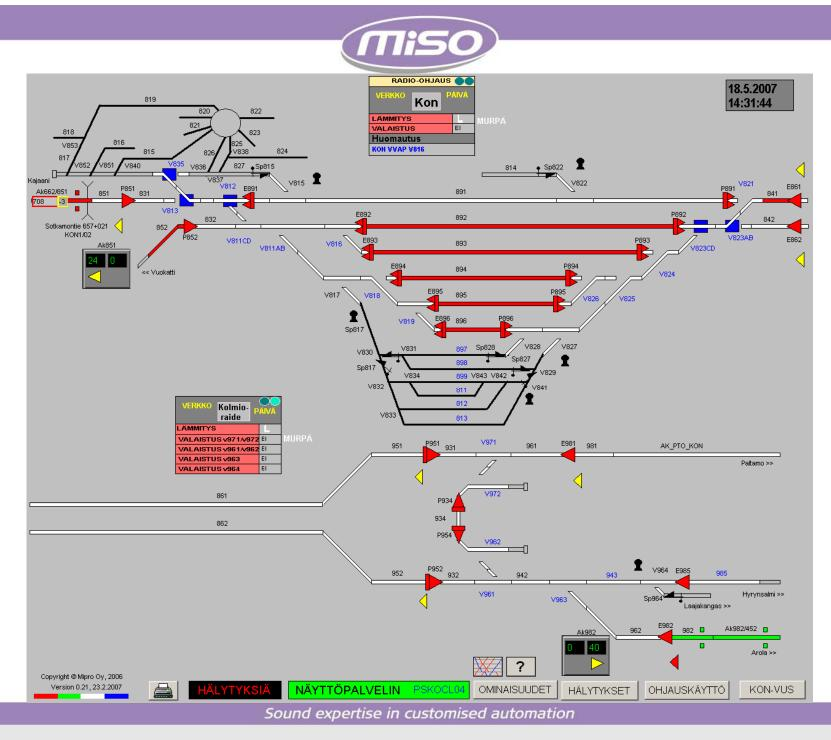
- Full safety testing during development
- Formal interface minimizes human errors
- Storage of application related know-how
- Increased confidence through operation years
- Re-use allows rapid project implementation



Train Dispatcher's World



Sound expertise in customised automation





SIGNALLING SYSTEM HMI

- Safety requirements SIL X?
- Practical safety issues to consider
 - Critical commands and confirmation
 - Indications and decision making
 - Alarm handling and diagnostics
 - Integration of different signalling systems
 - Minimizing choices
 - Automatic route control and wide-area remote control
- New generation of train dispatchers
 - Training, instructions and online help






Functional Safety Management

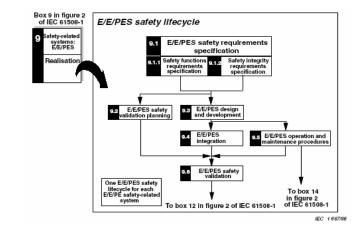
Mandatory for safety related projects

Requirements of safety standards

- Evidence of quality management
- Evidence of safety management
- Definition of...
 - Business processes
 - System safety lifecycle

Applied basic requirement : single human error may not cause loss of safety function !







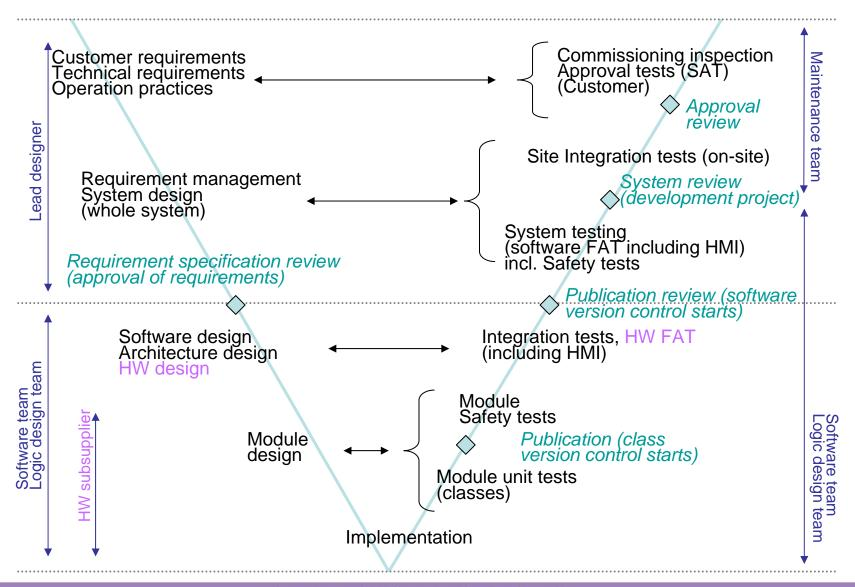
Functional Safety Management

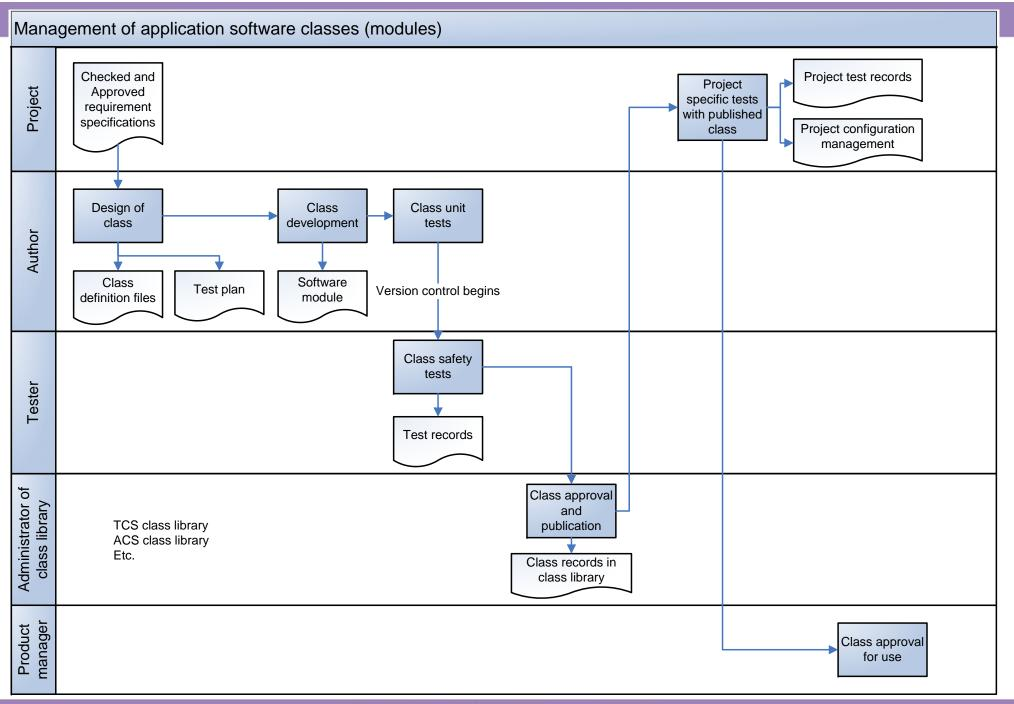
Project Safety Plan

- Organizations, responsibilities & competencies
- Hazard and risk analysis
- Definition of system requirements and interfaces
- Verification & Validation activities
- Documentation & flow of information
- Use of previously approved products and solutions
- Independent assessment prior to start-up
- Risk from poor safety planning may be greater than risk from individual equipment



Software development V-model (MiSO application software)





Sound expertise in customised automation



- Testability and understandability
 - Standard and classified variable names
 - Test planning covers entire functionality and any thinkable discontinuity and fault conditions
 - Safety functions are separated from other functions
 - Program state can be monitored from outside
 - Program records the first failure causing the stop
 - Program modules exchange information only through external visible interfaces
 - Freely programmed part of modules is defined and described
 - Commentation of program and explanation of restrictions
 - References to requirements specification inside program
 - Monitoring with automatically generated logs





Examples of practices

- Minimizing time-dependent characteristics
 - Avoidance of delays and pulses
 - Program execution monitoring
 - No parallel execution paths
 - Application of state machine design
 - Time windows for functions
 - Consideration of data communication delays
 - Monitoring/filtering of field data change rate



Examples of practices

- Verification of safety-critical information
 - Alarming signal range errors
 - Monitoring of data communication
 - Announcement of critical commands to operator
 - Use of combined signals instead of single signals
- Program identification and version control
 - Version control and modification management
 - Verification and Validation
 - Version identifiers inside the program





THANK YOU

FOR MORE INFORMATION:

janne.peltonen@mipro.fi



Sound expertise in customised automation